

# **Quarterly Asset Class Report**

## **Real Assets**

Canterbury Consulting ("CCI") is an SEC registered Investment Adviser. Information pertaining to CCI's advisory operations, services, and fees is set forth in CCI's current Form ADV Part 2 (Brochure), a copy of which is available upon request and at <u>www.adviserinfo.sec.gov</u>. Information provided through CCI's Quarterly Outlook related to market or asset class performance figures is believed to be derived from reliable sources. However, CCI assumes no responsibility for their content or the manner in which the viewer utilizes such information. The performance information presented in certain charts or tables is for informational purpose only and represents historical performance based on available market data results for the quarterly period shown above and does not reflect any performance related to trading in actual accounts. Any recommendations or statement made in the Quarterly Outlook is not to be construed as specific investment advice. The viewer should be aware of the inherent limitations of data derived from the retroactive application of historical data developed with the benefit of hindsight and that actual results for the same period when including the deduction of advisory fees, brokerage or other commissions, and any other expenses that a client would have paid.




December 31, 2015

## **Role in the Portfolio**


Canterbury Consulting recommends and communicates asset-class strategy with the objective of constructing a diversified portfolio of real asset strategies designed to (in aggregate):

- (i) Preserve purchasing power
- (ii) Generate uncorrelated returns to other asset classes
- (iii) Provide high risk-adjusted returns within the constraints of (i) and (ii)



- Real assets are appropriate for investors with long time horizons (10+ years) and inflation linked liabilities
- Canterbury's real asset portfolios are expected to deliver net of fees returns in excess of the diversified benchmark over full market cycles. The benchmark is equally weighted to TIPS, commodities, and commodity stocks:
  - 33% Barclays U.S. TIPS 1-5 Yr/ 33% Bloomberg Commodity / 17% S&P North American Natural Resources / 17% Alerian MLP

#### **Asset Class Indicators**

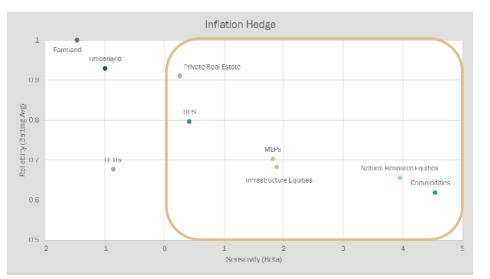


# Current +- 1 Standard Deviation From the Mean 10-Year High and Low

**Real Assets** 

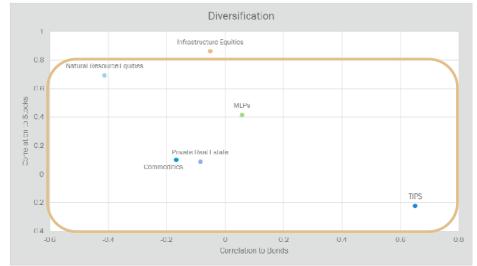
- Canterbury monitors several inflation and real asset indicators to help detect imbalances that are expected to cause price pressures
- These indicators declined virtually across the board over the quarter, dampening any inflationary concerns in the near-term
- The forward five-year breakeven inflation rate, calculated as the difference between yields in TIPs and Treasuries, remains close to the 10 year low. Moreover, both ISM pricing indexes continued to trend lower. We are maintaining our view that investors keep allocations to real assets near the low end of their range
- Commodity-related securities continued their downward trajectory as oversupply and global growth concerns dominated the headlines

## **Sub-Asset Class Statistics**



Farmland, Timberland, and REITs are screened from inclusion in Real Asset portfolios because they don't exhibit a sensitivity to inflation of greater than zero





Infrastructure Equities are screened from Real Asset portfolios because they have a correlation of greater than 0.8 to equities

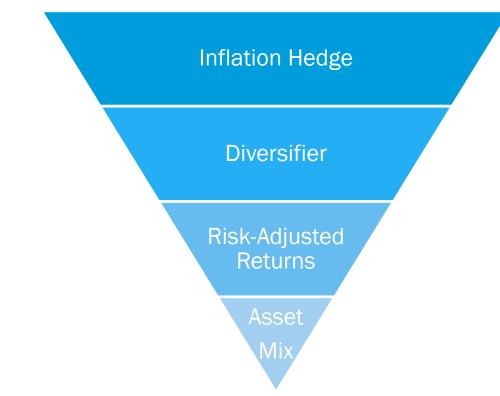
# Risk-adjusted returns of the remaining asset classes are used to help optimize Real Asset portfolios

Based on 10-yr rolling data since inception: REITs (1972), Commodities (1991), NR Equities (1996), MLPs (1996), Infra. Equities (2002), Private RE (1978), Farmland (1992), Timber (1987), & TIPS (1997)



#### **Portfolio Process & Construction**

#### **Screening Process**



#### Asset Mixes

Mixes	Sensitivity	Reliability	Correlation to Stocks	Correlation to Bonds	Sharpe Ratio
Previous Mix	1.66	0.55	0.55	0.09	0.34
Liquid Direct	1.59	0.60	0.49	0.16	0.49
Diversified Direct	1.20	0.60	0.46	0.12	0.70
Morningstar U.S. Real Asset Index	0.58	0.66	0.49	0.34	0.89
CPI	1.00	N/A	0.04	-0.14	-0.11
Based on monthly data from 3/1/1997 to 9/30/2015. The composition for each mix is shown on the following page.					

#### Canterbury utilizes a screening process to narrow down the asset classes for inclusion in real asset portfolios based on pre-specified roles:

#### Inflation Hedge:

High Reliability (>50%) and Sensitivity (>0) to Inflation

#### Diversifier:

Low Correlation (<0.8) to Stocks and Bonds

#### **Risk-Adjusted Returns:**

Sharpe Ratio is considered when optimizing the allocations to remaining asset classes

 These roles are used to help build portfolios of real assets that exhibit a high degree of sensitivity (>1) and reliability (>60%) to inflation, low correlation to stocks & bonds (<0.6), and generate competitive riskadjusted returns (>0.5)

#### **Real Assets**

#### **Previous Recommendation**

Previous Mix	Managers	Exposures
Commodities	40.0%	29.0%
TIPS		29.0%
Natural Resource Equities	60.0%	42.0%

#### New Recommendations

Liquid Direct	Managers	Exposures
Commodities	50.0%	33.0%
TIPS		33.0%
MLPs	25.0%	17.0%
Natural Resource Equities	25.0%	17.0%

Portfolio Ranges	5-10%

Diversified Direct*	Managers	Exposures
Commodities	33.0%	25.0%
TIPS		25.0%
MLPs	17.0%	12.5%
Natural Resource Equities	17.0%	12.5%
Private Real Estate*	33.0%	25.0%

Portfolio Ranges	5-15%

Multi-Asset	Managers	Exposures	
Dynamic Multi-Asset Mix	100.0%	100.0%	
Portfolio Ranges	5-10%		
*Private Real Asset allocations will vary by client appetite and output from private capital pacing models			

- Utilizing the framework laid out in this document, we can develop a diversified mix of exposures to the real asset universe
- Investors with smaller real asset portfolios, or those who are unable or unwilling to take on illiquidity, can still gain diversified access to real assets by investing in a dynamic multi-asset manager mix
- A portfolio's allocation to real assets will fall within a range and be determined by expectations for inflation and underlying assets